

## Al Kawthar Shariah Compliant Fund

Fact Sheet Aug-24

## **Fund Objectives**

The primary objective is to achieve capital appreciation primarily through investments in equities listed in GCC and Sukuks as per the Shariah principles and guidelines.

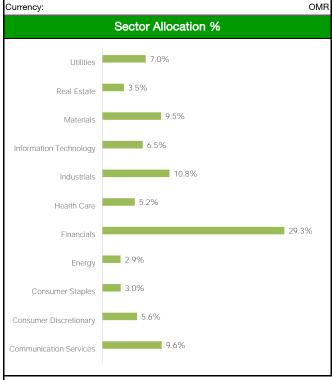
| Fund Overview & Performance |        |              |           |  |
|-----------------------------|--------|--------------|-----------|--|
| NAV (OMR)                   | 1.128  |              |           |  |
| Fund Size: OMR              | 6.01mn |              |           |  |
| Returns                     | Al I   | Kawthar Fund | Benchmark |  |
| YTD                         |        | 1.75%        | 1.28%     |  |
| 1 Month                     |        | 1.05%        | 1.36%     |  |
| 3 Month                     |        | 6.77%        | 7.17%     |  |
| 3 Year                      |        | 1.68%        | -2.58%    |  |
| 5 Year*                     |        | 6.34%        | 2.77%     |  |
| Since Inception*            |        | 3.39%        | 1.86%     |  |
| * Annualised                |        |              |           |  |

The fund distributed 5% stock Dividend.

| Risk Measures                  |       |  |  |
|--------------------------------|-------|--|--|
|                                | Fund  |  |  |
| Standard Deviation (%)         | 3.49  |  |  |
| Sharpe Ratio                   | 0.19  |  |  |
| Beta                           | 0.90  |  |  |
| P/E                            | 18.46 |  |  |
| DY (%)                         | 2.64  |  |  |
| For the period since inception |       |  |  |

Risk Free Rate is assumed as 3.8% per annum for the period

| Investor Information     |                                |  |
|--------------------------|--------------------------------|--|
| Inception:               | September -2013                |  |
| Investment Manager:      | TANMIA                         |  |
| Custodian:               | National Bank of Oman          |  |
| Shariah Advisor:         | RAQABA                         |  |
| Benchmark:               | S&P GCC Shariah Index          |  |
| Investment Manager Fees: | 1.5% per annum                 |  |
| Performance Fees:        | 15% over 10% returns per annum |  |
| Administrative Fees:     | 0.30%                          |  |
| Redemption Fees:         | 1.5%                           |  |
| NAV Publication:         | Weekly                         |  |
| Minimum Subscription:    | 100 units                      |  |



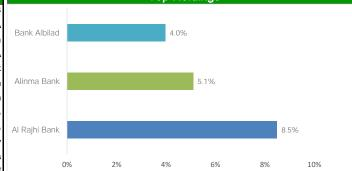
## Market Lindate: Comments

The S&P GCC shariah index rose 1.36% M/M, indicating a recovery after an early-month decline. The rebound in regional markets can be attributed to policymakers' signals of potential steeper rate cuts in the coming months, which likely boosted investor sentiment supported by attractive valuations. Most sectors ended in positive territory,reflecting cautious optimism despite market volatility during first week of the month.

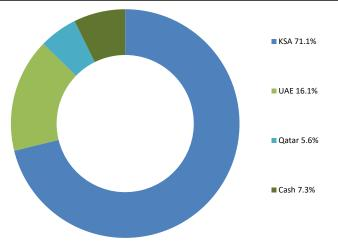
Regional markets displayed a mixed performance in Aug'2024. Oman (+1.8%) and Dubai (+1.3%) led as the top gainers, benefiting from stronger investor confidence. In contrast, Kuwait (-1%), Abu Dhabi (-0.6%), and Bahrain (-0.6%) saw declines. Meanwhile, Qatar (+0.5%) and Saudi Arabia (+0.3%) posted modest gains, reflecting a more cautious market sentiment.

The fund delivered a 1.05% M/M performance, reflecting a focus on managing increased volatility. Looking ahead, we anticipate performance to be bolstered by attractive valuations and the broad-based double-digit earnings growth observed in the second quarter, with key heavy-weight sectors demonstrating significant strength. Additionally, the expansion of non-oil GDP, strong regional demand, and the anticipated global easing of interest rates are expected to enhance the attractiveness of regional markets. We remain committed to leveraging these favourable conditions

pursue value enhancing opportunities across GCC markets







## Contact Information

Oman National Investments Development Company (TANMIA)

P.O. Box: 3028, P.C.: 112, Ruwi, Muscat.

+968 22300426.

Email: Alkawthar@tanmia.om

Disclaimer: Mutual Funds are subject to market risk. Past performance is no guarantee for future performance of the fund.